DIPC-B6115.1.86.250429 Release Notes

Zhejiang Uniview Technologies Co., Ltd

DIPC-B6115.1.86.250429

Release Notes

Keywords: Version information, version upgrade

Abstract: This document provides detailed version information and upgrade procedure for DIPC-B6115.1.86.250429.

Acronym:

Acronym	Full Name
IPC	IP Camera

Content

1 Version Information	3
1.1 Version Number·····	3
1.2 Release History ·····	3
1.3 Version Mapping Table·····	3
2 Feature and Change Description	4
3 Version Upgrade Description ·····	4
4 Version Upgrade Procedure ······	4
4.1 Upgrade Overview·····	4
4.1.1 Version Upgrade Environment·····	4
4.2 Upgrade Procedure ·····	4
4.2.1 Upgrade Through the Web ·····	4
5 Version Upgrade Disclaimer	6

1 Version Information

1.1 Version Number

DIPC-B6115.1.86.250429

1.2 Release History

Table1Released versions

Version No. Basic Version No.		Released On	Remarks
DIPC-B6115.1.86.250429	DIPC-B6115.1.85.250429	2025-05-07	Improved release

1.3 Version Mapping Table

Table2 Version mapping table

Product Mapping Item	Version No. (For External)
NVR	B3772.33.72.240122

Table3Product models and corresponding versions

Product Series	IPC Series
Series	IPC2124LB、IPC3614LB、IPC324LB、IPC2122LB、IPC322LB、IPC3612LB
	IPC2124LB series:
	IPC2124LB-AF28-A2、IPC2124LB-AF40-A2、IPC2124LB-AF28-ECO、
	IPC2124LB-AF40-ECO、IPC2124LB-AF28-DL-ECO、IPC2124LB-AF40-DL-ECO
	IPC3614LB series:
	IPC3614LB-AF28-A2、IPC3614LB-AF40-A2、IPC3614LB-AF28-ECO、
	IPC3614LB-AF28-DL-ECO
	IPC324LB series:
Models	IPC324LB-AF28-A2、IPC324LB-AF40-A2
	IPC2122LB series:
	IPC2122LB-AF28K-A2、IPC2122LB-AF40K-A2
	IPC322LB series:
	IPC322LB-AF28K-A2
	IPC3612LB series:
	IPC3612LB-AF28K-A2
Target file name	DIPC-B6115.1.86.250429.zip

2 Feature and Change Description

None

3 Version Upgrade Description

None.

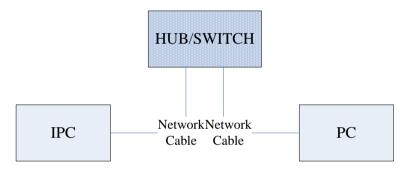
4 Version Upgrade Procedure

4.1 Upgrade Overview

4.1.1 Version Upgrade Environment

1. Network Architecture for Upgrade

Figure 1Network architecture

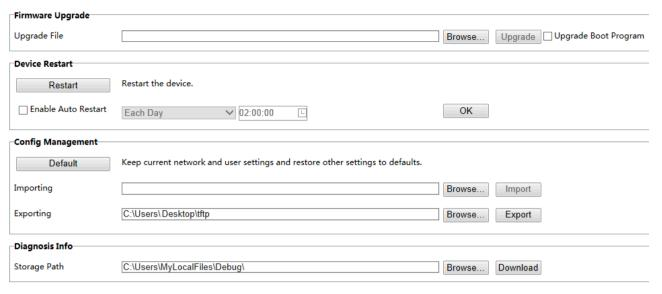


As shown in this figure, the version files are stored on the PC that is connected to the IPCs through the network.

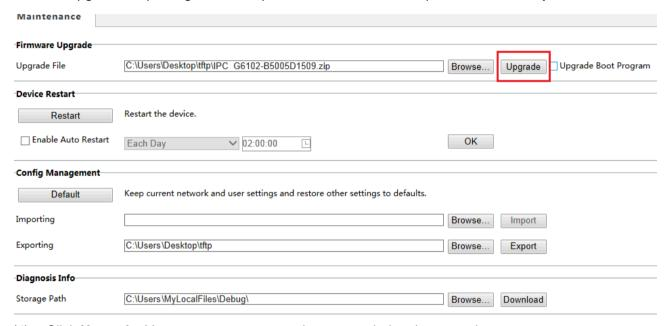
4.2 Upgrade Procedure

4.2.1 Upgrade Through the Web

- (1) Log in to the Web interface as **admin** (default password: 123456).
- (2) Click **Setup>System>Maintenance**. The **Maintenance** page is displayed.



(3) Click **Browse** in the **Firmware Upgrade** area. In the **Select** dialog box that appears, select the upgrade file package, for example, IPC_D6115-XXXXX.zip, and then click **Open**.



- (4) Click **Upgrade**. You cannot operate on other pages during the upgrade process.
- (5) Wait till the upgrade is completed. A message appears to indicate successful upgrade and prompt you to log in again after the device restarts.

5 Version Upgrade Disclaimer

- 1. By setting or installing this program in any way you agree to all of the following terms and conditions. Yourdownloading or using the program means you acknowledge your full understanding and acceptance of the following terms and conditions. If you do not agree to any of the following terms, you shall not use the program and you must cease installing and delete the program immediately.
- 2. The upgrade program is only applicable to the intended regions and product models. Before upgrade or update, please read the release notes carefully to make sure the program is applicable to your region and product model. You will be fully liable and responsible for all the consequences of device abnormality and related maintenance costs caused by your improper operations.
- 3. Univiewownsoris legally authorized toownall rights and IPRs (Intellectual Property Rights) of the program and the supplied releasenotes.
- 4. Software upgradesareforthe optimization of product functions and do not mean there is defect.
- 5. You must strictly follow instructions in the release notes during the upgrade process, otherwise you are responsible for the possible consequences and related maintenance costs.
- 6. You shall not engage in any of the following activities, otherwise you would be liable for infringement and responsible for any adverse consequences arising therefrom.
- 6.1 Copy the program (exclude the reasonable and necessary copies for internal backups);
- 6.2 Exclude this statement when using the program or transfer the program to any third party;
- 6.3 Modify the program or its derivatives;
- 6.4 Reverse engineer, decompile or disassemble this program.
- 7. The program is only intended for authorized users. Its architecture, organization and source code are valuable trade secrets and confidential information owned by Uniview and its authorized parties. You agree not to provide or disclose any confidential information contained in or derived from the software to any third party. No part of this document may be excerpted, reproduced, or distributed in any form by any entity or individual without written consent from our company.