GIPC-B6211.1.89.240903

Release Notes

Zhejiang Uniview Technologies Co., Ltd

GIPC-B6211.1.89.240903

Release Notes

Keywords: Version information, version upgrade

Abstract: This document provides detailed version information and upgrade procedure

forGIPC-B6211.1.89.240903.

Acronym:

Acronym	Full Name
IPC	IP Camera

Content

1 Version Information	3
1.1 Version Number ·····	3
1.2 Release History ·····	3
1.3 Version Mapping Table·····	3
2 Feature and Change Description	5
3 Version Upgrade Description ·····	6
4 Version Upgrade Procedure ·····	6
4.1 Upgrade Overview·····	6
4.1.1 Version Upgrade Environment·····	6
4.2 Upgrade Procedure ······	7
4.2.1 Upgrade Through the Web ·····	7
5 Version Upgrade Disclaimer · · · · · · · · · · · · · · · · · · ·	8

1 Version Information

1.1 Version Number

GIPC-B6211.1.89.240903

1.2 Release History

Table1Released versions

Version No.	Basic Version No.	Released On	Remarks
GIPC-B6211.1.89.240903	GIPC-B6211.1.88.240606	2024-09-10	Improved release

1.3 Version Mapping Table

Table2 Version mapping table

Product Mapping Item	Version No. (For External)
NVR	B3112.5.17.220916

Table3Product models and corresponding versions

Product Series	IPC Series
	IPC2B12SS、IPC2B15SS、IPC3612SS、IPC3614SS、IPC3615SS、IPC322SS、IPC324SS、
	IPC325SS、IPC3634SS、IPC3635SS、IPC2B24SS、IPC2B25SS、IPC3734SS、IPC3735SS、
Series	IPC3616SS、IPC2B22SS、IPC3732SS、IPC3632SS、IPC3638SS
	IPC2B12SS series:
	IPC2B12SS-ADF28K-I1 、IPC2B12SS-ADF40K-I1
	IPC2B15SS series:
	IPC2B15SS-ADF28K-I1 、IPC2B15SS-ADF40K-I1
	IPC3612SS series:
	IPC3612SS-ADF28K-I1、IPC3612SS-ADF40K-I1
	IPC3614SS series:
	IPC3614SS-ADF28K-I1、IPC3614SS-ADF40K-I1
Models	IPC3615SS series:
	IPC3615SS-ADF28K-I1、IPC3615SS-ADF40K-I1
	IPC322SS series:
	IPC322SS-ADF28K-I1、IPC322SS-ADF40K-I1
	IPC324SS series: I
	IPC324SS-ADF28K-I1、IPC324SS-ADF40K-I1
	IPC325SS series:
	IPC325SS-ADF28K-I1、IPC325SS-ADF40K-I1
	IPC3634SS series:

IPC3634SS-ADZK-I1

IPC3635SS series:

IPC3635SS-ADZK-I1

IPC3635SS-ADF28K-I1

IPC2B24SS series:

IPC2B24SS-ADZK-I1

IPC2B25SS series:

IPC2B25SS-ADZK-I1

IPC3734SS series:

IPC3734SS-ADZK-I1

IPC3735SS series:

IPC3735SS-ADZK-I1

IPC3616SS series:

IPC3616SS-ADF28K-I1

IPC2B22SS series:

IPC2B22SS-ADZK-I1

IPC3732SS series:

IPC3732SS-ADZK-I1

IPC3632SS series:

IPC3632SS-ADZK-I1

IPC3638SS series:

IPC3638SS-ADF28K-I1

Target file name

GIPC-B6211.1.89.240903.zip

2 Feature and Change Description

P89D2304 (GIPC-B6211.1.89.240903):

None

P88D2304 (GIPC-B6211.1.88.240606):

Item	Feature	Description
Newly added features	New added models	IPC3635SS-ADF28K-I1 IPC3638SS-ADF28K-I1
Improved features	None	None
Deleted features	None	None

P86D2304 (GIPC-B6211.1.86.240328):

None

P83D2304 (GIPC-B6211.1.83.240229):

None

P82D2304 (GIPC-B6211.1.82.240131):

Item	Feature	Description
Newly added features	New added models	IPC2B22SS-ADZK-I1 IPC3732SS-ADZK-I1 IPC3632SS-ADZK-I1
Improved features		None
Deleted features	None	None

P75D2304 (GIPC-B6211.1.75.231027):

Item	Feature	Description
Newly added features	New added models	IPC3634SS-ADZK-I1
		IPC3635SS-ADZK-I1
		IPC2B24SS-ADZK-I1
		IPC2B25SS-ADZK-I1
		IPC3734SS-ADZK-I1
		IPC3735SS-ADZK-I1
		IPC3616SS-ADF28K-I1
Improved features	None	None
Deleted features	None	None

3 Version Upgrade Description

None.

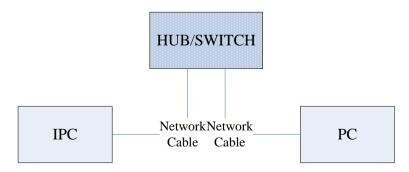
4 Version Upgrade Procedure

4.1 Upgrade Overview

4.1.1 Version Upgrade Environment

1. Network Architecture for Upgrade

Figure 1Network architecture

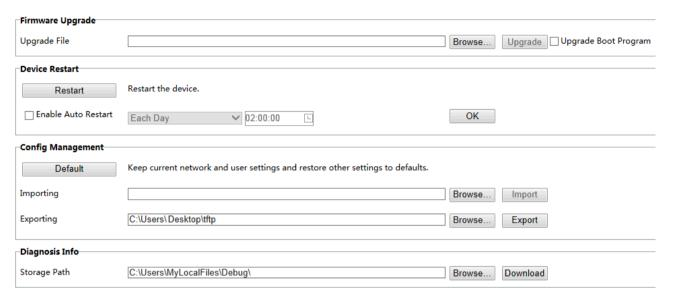


As shown in this figure, the version files are stored on the PC that is connected to the IPCs through the network.

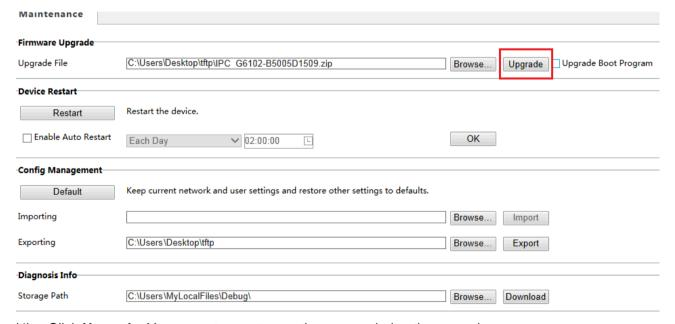
4.2 Upgrade Procedure

4.2.1 Upgrade Through the Web

- (1) Log in to the Web interface as **admin** (default password: 123456).
- (2) Click Setup>System>Maintenance. The Maintenance page is displayed.



(3) Click **Browse** in the **Firmware Upgrade** area. In the **Select** dialog box that appears, select the upgrade file package, for example, IPC_G6211-XXXXX.zip, and then click **Open**.



- (4) Click **Upgrade**. You cannot operate on other pages during the upgrade process.
- (5) Wait till the upgrade is completed. A message appears to indicate successful upgrade and prompt you to log in again after the device restarts.

5 Version Upgrade Disclaimer

- 1. By setting or installing this program in any way you agree to all of the following terms and conditions. Yourdownloading or using the program means you acknowledge your full understanding and acceptance of the following terms and conditions. If you do not agree to any of the following terms, you shall not use the program and you must cease installing and delete the program immediately.
- 2. The upgrade program is only applicable to the intended regions and product models. Before upgrade or update, please read the release notes carefully to make sure the program is applicable to your region and product model. You will be fully liable and responsible for all the consequences of device abnormality and related maintenance costs caused by your improper operations.
- 3. Univiewownsoris legally authorized toownall rights and IPRs (Intellectual Property Rights) of the program and the supplied releasenotes.
- 4. Software upgradesareforthe optimization of product functions and do not mean there is defect.
- 5. You must strictly follow instructions in the release notes during the upgrade process, otherwise you are responsible for the possible consequences and related maintenance costs.
- 6. You shall not engage in any of the following activities, otherwise you would be liable for infringement and responsible for any adverse consequences arising therefrom.
 - 6.1 Copy the program (exclude the reasonable and necessary copies for internal backups);
 - 6.2 Exclude this statement when using the program or transfer the program to any third party;
 - 6.3 Modify the program or its derivatives;
 - 6.4 Reverse engineer, decompile or disassemble this program.
- 7. The program is only intended for authorized users. Its architecture, organization and source code are valuable trade secrets and confidential information owned by Uniview and its authorized parties. You agree not to provide or disclose any confidential information contained in or derived from the software to any third party. No part of this document may be excerpted, reproduced, or distributed in any form by any entity or individual without written consent from our company.