

Outdoor High-performance Bridge

WLN-EB5E-IN



Features

- Supports 802.11a/n standard
- The highest transmission rate is 90Mbps
- Outdoor transmission distance: 0~3km
- Integrated antenna, quick installation.
- Shipped in pairs, no configuration required
- Built-in VTrans technology, including
- 1) TDMA: eliminate the performance degradation caused by hidden terminals and maximize the wireless transmission efficiency
- 2) Frequency (channel) expansion function: eliminate interference caused by the same frequency and adjacent frequency through more frequency selection
- 3) Band width selection: by adjusting the channel width, the overlapping parts of spectrum can be avoided and the influence of interference by other channels can be reduced
- 4) AutoAck function: intelligently calculate the ACK value required for long-distance transmission to achieve the optimal

1



performance at this distance

- Supports bridge and router modes. Network architecture can be flexibly deployed by adjusting the network mode of devices
- Intelligent QoS wireless multimedia optimization technology, providing high priority transmission levels for voice and video
- Supports web page management, making installation and maintenance of equipment more convenient
- IP65

Specifications

Model	WLN-EB5E-IN				
Hardware Specification					
Dimensions(mm)	288x88x45mm				
Weight(kg)	0.3kg				
Installation	Pole mounting				
	Diameter≤75mm				
Protection Level	IP65				
Antenna Gain	15dBi				
Beam Width	H:40°, V:15°				
Max Power Consumption(W)	8W				
Average Power Consumption(W)	5W				
CPU	AR9344				
DDR \ Memory	64MB DDR2, 8MB Flash				
Physical Interface	2*10/100Mbps				
	1*Power Indicator				
Indicator Light	1*WLAN Indicator				
	1*LAN Indicator 3* Signal strength indicator				
Maximum Transmitted Power	27dBm				
Working Temperature	-40°C~65°C				
Working Humidity	5%~95%RH Non-condensing				
Surge	POE/GE: CM 1KV , DM 1KV				
ESD Protection	Contact 6KV, Air 8KV				
Wind Survivability	134km/h				
Hardware Specification					



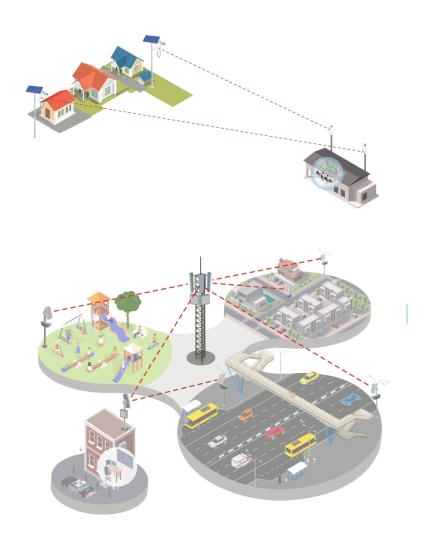
Power Supply	24V Passive POE			
Storage Temperature	-40°C~85°C			
Software Specification				
Protocol	802.11a/n			
Frequency	5180~5320MHz, 5745~5825MHz(China) 5180~5320MHz, 5500~5720MHz, 5745~5825MHz(United States) 5160~5340MHz, 5480~5720MHz, 5745~5865MHz(India) 5160~5340MHz, 5480~5720MHz, 5745~5825MHz(United Arab Emirates) 5745~5805MHz(Indonesia) Supported frequency range: 4920~6100MHz(should depend on the local regulation. * The above frequencies need specific version support			
Operating Mode	AP, Station, WDS AP, WDS Station			
Network Mode	Bridge/ Router			
Management	Support Web/AC/SNMP			
Other	Timed restart, Support VLAN, QoS, Watchdog			
Software Specification				
Security	WPA2-PSK, Hidden SSID, IP/MAC Filtering			

RF Specification

TX Power ₽				Sensitivity₽		
ρ	Date Rate ₽	Avg. TX₽	Tolerance₽	Date Rate↔	Sensitivity.	Tolerance₽
11a/n∂ =	6 Mbps₽	24dBm₽	+/- 2dBm₽	6 Mbps₽	-93dBm₽	+/- 2dBm₽
	54 Mbps₽	21dBm₽	+/- 2dBm₽	54 Mbps₽	-74dBm₽	+/- 2dBm₽
	HT20 MCS0(combination)₽	27dBm₽	+/- 2dBm₽	HT20 MCS0₽	-93dBm₽	+/- 2dBm₽
	HT20 MCS7(combination)₽	23dBm₽	+/- 2dBm₽	HT20 MCS7₽	-73dBm <i>₽</i>	+/- 2dBm₽
	HT40 MCS0(combination)₽	27dBm₽	+/- 2dBm₽	HT40 MCS0₽	-90dBm₽	+/- 2dBm₽
	HT40 MCS7(combination)₽	23dBm₽	+/- 2dBm₽	HT40 MCS7₽	-70dBm <i>₽</i>	+/- 2dBm₽



Networking





Dimensions

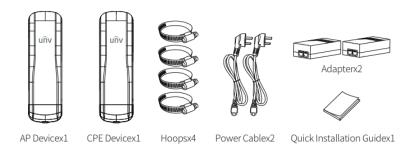


Interface

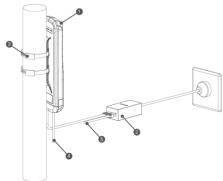




Packing List

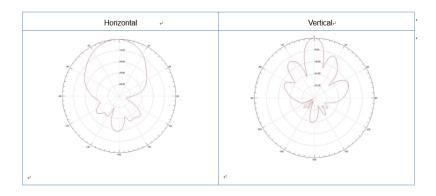


Installation



- 1. Wireless Transmission Device
- 2. POE Adaptor ₽
- 3. Metal cable tie
- 4. The LAN2 port on the main device can be connected with the other devices.
- 5. The LAN port of POE adaptor can be connected with the other devices $\boldsymbol{\omega}$
- 6. The installation height needs to be more than 6
- *The actual installation height needs to be determined according to the transmission distance and the installation environment, and

Antenna Polar Plots



Zhejiang Uniview Technologies Co., Ltd.

No. 369, Xietong Road, Xixing Sub-district, Binjiang District, Hangzhou City, 310051, Zhejiang Province, China (Zhejiang) Pilot Free Trade Zone,

Email: overseas business @uniview.com; global support @uniview.com

http://www.uniview.com

©2023-2025 Zhejiang Uniview Technologies Co., Ltd. All rights reserved.

*Product specifications and availability are subject to change without notice.





*Despite our best efforts, technical or typographical errors may exist in this document. Uniview cannot be held responsible for any such errors and reserves the right to change the contents of this document without prior notice.